

German Pavilion Montreal 1967

Frei Otto

AT II Columbia GSAPP Aditi Shetye Camille Newton Andres Davila Gene Han Zak Meghrouni-Brown

Background

General Information

Location: Montreal, Quebec, Canada Use: fair or trade building Date: completed 1967 Architect: Frei Otto (other listed architects L. Medlin, H. Kies, H. Kendel, Rolf Gutbord) Structural Engineer:


-A. Drab -CBA Engineering Ltd. -K. Manniche -Leonhardt und Andra -Harald Egger -Fritz Leonhardt General Contractor: Dominion Bridge Company Steel Construction: Steffens & Nolle AG Cables: L. Stromeyer + Co. Material Supplier: L. Stromeyer + Co. (membrane) Client: Bundesbaudirektion



Design Constraints/Opportunities

• Personal Principles


- -minimal structures
- -maximum efficiency of structure and materials,
- -optimum utilization of the available construction energy






Design Constraints/Opportunities

- Scale Translation
 - Shape of Surface in measurement model
 - Incalculable geometry





Design Constraints/Opportunities

• Time

- 14 months to:
 - develop form + clarify structural details
 - a fabricate building parts of structure & interior (in germany)
 - ship to montreal and assemble
- 8 weeks to:
- erect cable net, masts and membrane
- 5 weeks to:
 - finish the final prestress in the cable net & membrane





Elemental Form

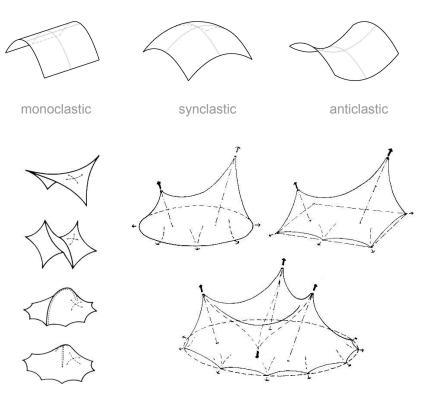
Structure: Definitions

- Membranes are thin, flexible sheets.
 - Both simple and complex forms can be created using membranes
 - External jacking forces used to stretch the tensile membrane into shape.
- Nets are three-dimensional surfaces made of a series of crossed curved cables, and they are analogous to membranes.
 - German Pavilion in the 1967 Expo at Montreal was originally designed as a membrane structure, it was built as a cable net structure with the membrane as secondary cover.
 - Cable net structures mitigate fluttering due to wind loads through the positioning of cables.



Forms of Curvature

- Curvature:
 - Planar: both axes are straight.
 - Monoclastic: curvature on one axis is straight while the other curves.
 - Doubly curved:
 - Synclastic: both axes curve in the same direction
 - Anticlastic: both axes curve, but in different directions.
 - The most basic anticlastic structures are saddles, defined by alternating high and low points and connected with either straight or curved edges
 - More complex freeform structures also possible




Types of anticlastic forms

composite anticlastic forms

Anticlastic Forms

- Anticlastic membrane structures are resistant to external loads by virtue of their form
 - possible to build structures that cover large areas with a minimum quantity of material
 - In anticlastic structures, surface curvature provides structural stability and stiffness to the tensioned membranes.
 - Smaller radius = more stability
 - The tensile forces necessary to ensure stability can be high, resulting in sizeable supporting structures required to transfer loads to the foundations.



Development of Tensile Membranes


- Membrane structures in the form of tents extends back to prehistory.
- But the use of membrane surfaces in modern construction did not begin in earnest until the second half of the 20th century.
- It was mainly the engineers and architects in the circle around the German architect Frei Otto contributed to the widespread development of wide-span membrane structures. (Tensile Surface Structures : A Practical Guide to Cable and Membrane Construction).
- The German Pavilion in the Expo in Montreal 1967, is widely credited with popularizing the use of membrane structures on such a large scale.





Tensile Structures: Early History


- The development of modern tensile structures began in the design of suspension bridges beginning in the early 19th century.
- It was not, however, until much later that the principles of suspension construction was integrated into building design.
- Among the first to develop practical calculations of stresses and deformations in tensile structures was Russian engineer Vladimir Shukhov, whose pavilions for the Nizhny Novgorod Fair of 1896 are often credited with being the first use of a metal membrane roof.



Shukhov's pavilion for the Nizhny Novgorod Fair of 1896

Tensile Structures: ca. 1950

- Despite the material efficiency promised by lightweight tensile structures, the fact that suspension systems are very flexible perpendicular to the line of the cable made them unsuitable for long-span structures.
- In 1952 the structural engineer Severund and architect M Nowicki developed a means of supplying out of place stiffness to a grid of steel cables in the J.S. Dorton Arena in Raleigh
 - parallel cables stabilized with an orthogonal set of steel cables that was pulled taut and formed a saddle shape.
- Sidney Myer Music Bowl, built in 1959 by Australian architect Barry Patten, also influenced Otto's work in Montreal.



Modern Examples of Tensile Structures



Millennium Dome, Richard Rogers and Buro Happold, 2000

Denver International Airport, Fentress Architects, 1994

Influence

• Institute for Lightweight Surface Structures, Vaihingen Germany 1964-1967



Tensioned Canopy

- Prestressed steel cable net
- Steel masts
- Steel rope

Anchor

- Reinforced concrete guy frames
- Rock anchors

Non-structural Enclosure

- PVC-coated polyester fabric
- Astral glass (PVC)
- Wind deflecting glass walls

Interior Structure

- Steel platforms
- Plywood lattice vaults




Several factors influenced the material selection:

Time

Durability

Construction

Resources



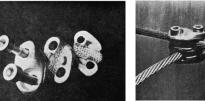
Precise engineering in tandem to material exploration was critical to the implementation of the German Pavilion.

Steel cables and clamps

Polyester roofing film


- PVC Coating
- New understandings in orthogonal anisotropic

PVC Thermoplastic Windows










Complete Structures

Structural Types

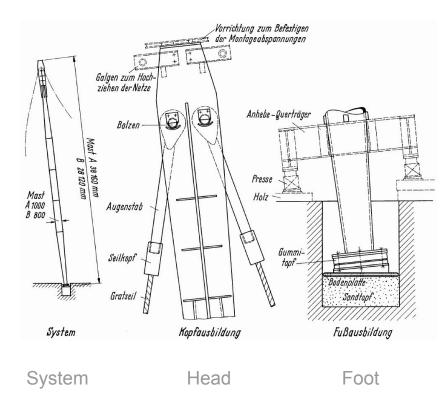



Tent

Wood Lattice


Steel Platforms

Masts





Cable Net

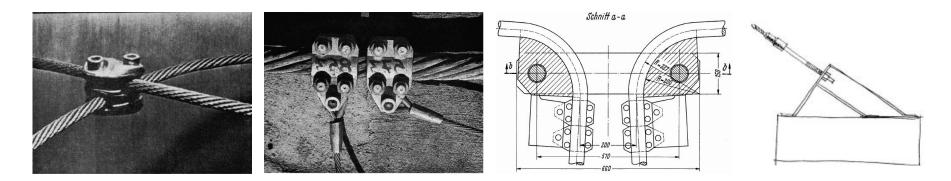


Cable Net

Perimeter

Guy Frame

Connections



Cross clamps

Thimbles

Edge Clips

Guy Frame

Environment

Partial Control

- Glass wind screens
- Natural ventilation
- Chimney effect

Invasive Control

- Conference Room and Theater
- Wooden Lattice with plywood, insulation, and waterproofing

Exterior

• Water resistant polymer fabric



Consequence of Form

Theory vs. Reality


- Difference in surface forms between model and building
- Doubling of Cable Network
- Limited effect overall

Susceptibility of the Lightweight

- Geometries create high tensions
- High wind and snow loads

Structural Failure

- 1972 partial collapse
- Demolition



Proportions


Proportions


Span-to-Depth Ratio


The maximum length of the pavilion is 427 ft and the maximum width is 345 ft, with a span-to-depth ratio of 1.23.

Secondary Design Constraints


The canopy is supported by eight steel masts. While platforms within the pavilion act as breaks, the design must account for buckling.












Proportions

Otto was able to create large free-span structures by separating the structure (steel cable net) from the cladding (polyester fabric). Tents, which use fabric as both the structure and cladding, cannot be built as large.

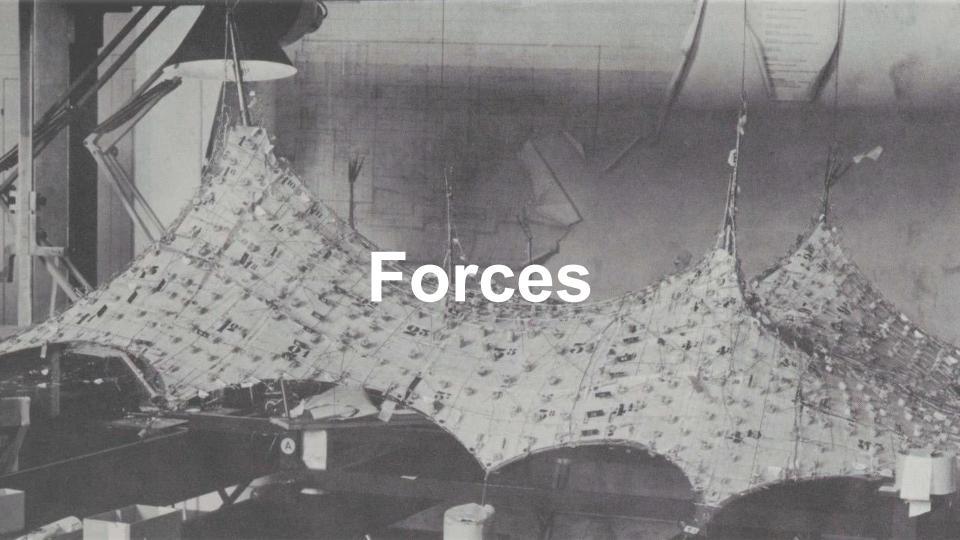


Structural Model

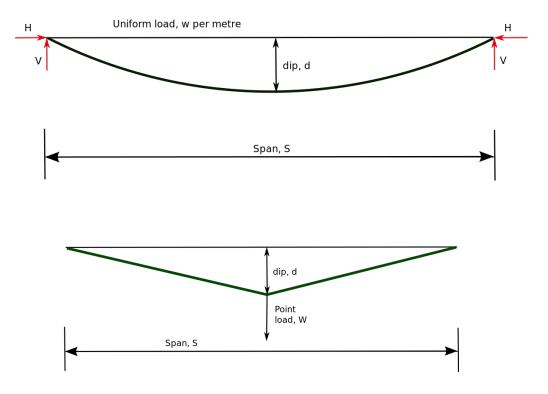
Institute for Lightweight Structures

German Pavilion


Munich Olympic Stadium



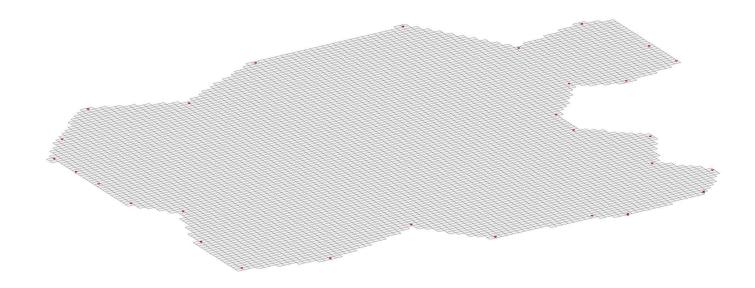
Typical behavior



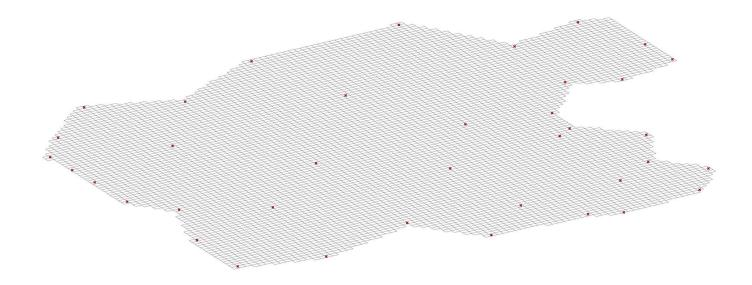
Initial Mesh Surface

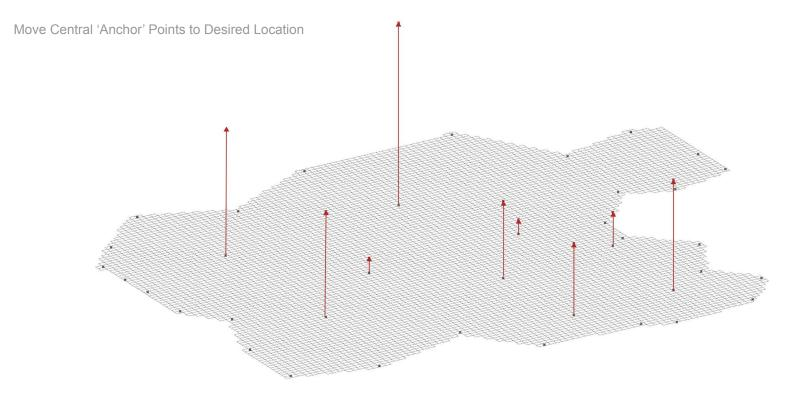


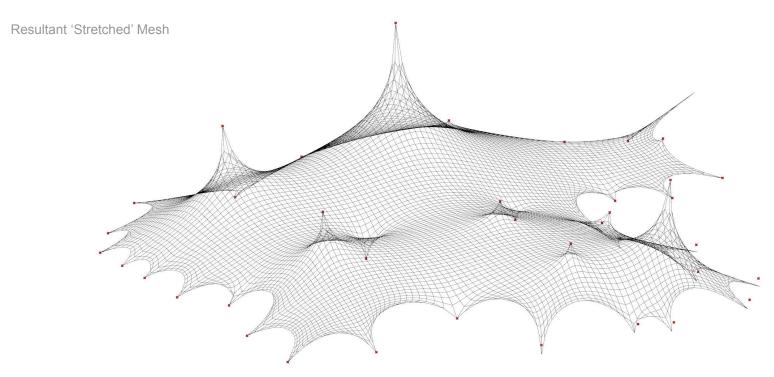
Establish Perimeter Anchor Points

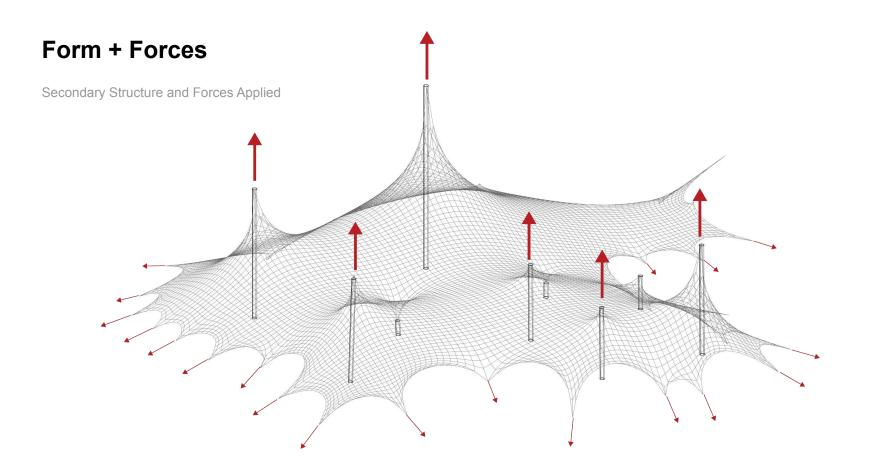


Identify Central 'Anchor' Points






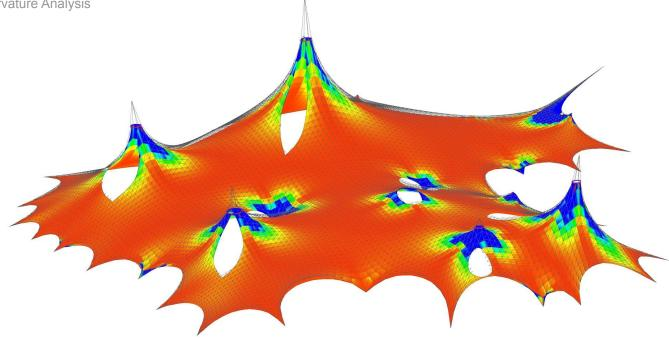




Final Form with Tensile Fabric



Gaussian Curvature Analysis

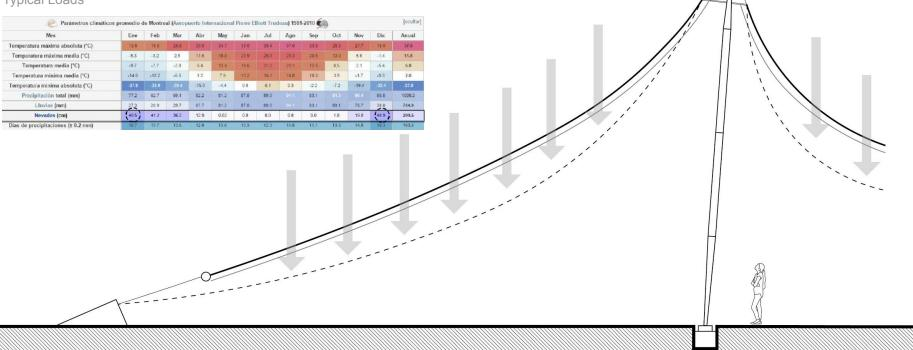


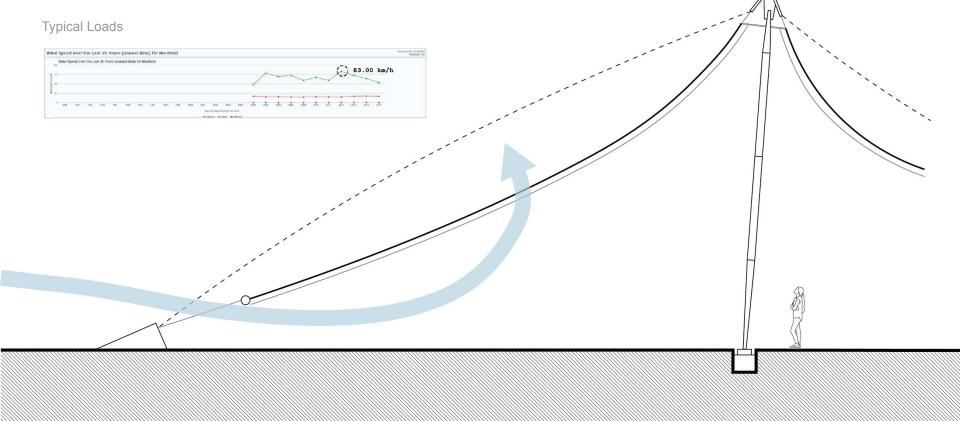
Typical Loads

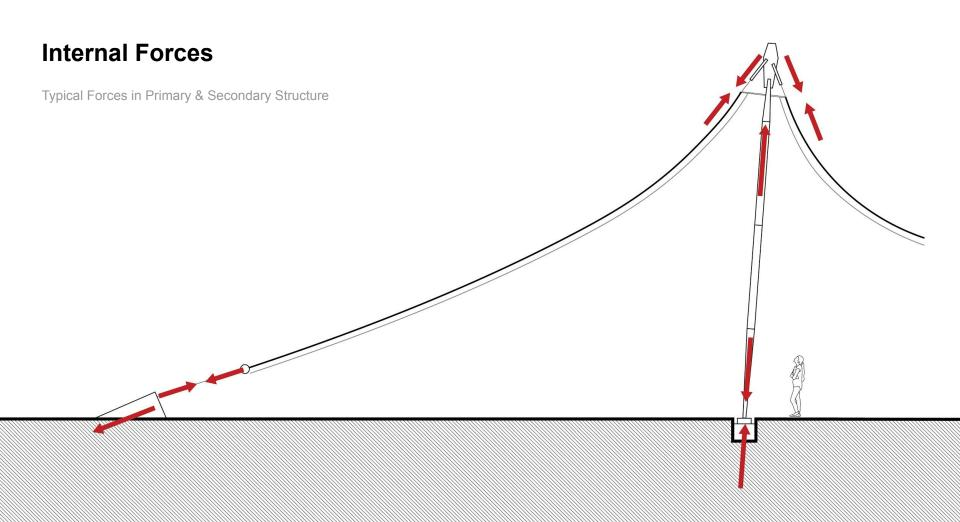
Mes	Ene	Feb	Mar	Abr	May	Jun	Jul	Ago	Sep	Oct	Nov	Dic	Anual
Temperatura máxima absoluta (°C)	13.9	15.0	25.0	30.0	34.7	35.0	35.6	37.6	33.5	28.3	217	18.0	37.6
Temperatura máxima media (°C)	-5.3	-3.2	2.5	11.6	18.9	23.9	26.3	25.3	20.6	13.0	5.9	-1.4	11.5
Temperatura media (°C)	-9.7	-7.7	-2.0	6.4	13.4	18.6	21.2	20.1	15.5	8.5	2.1	-5.4	6.8
Temperatura minima media (°C)	-14.0	-12.2	-6.5	12	79	13.2	16.1	14 8	10.3	3.9	-1.7	-9.3	2.0
Temperatura minima absoluta (°C)	-37.8	-33.9	-29.4	-15.0	-4,4	0.0	6.1	3.3	-2.2	-7.2	-19.4	-32.4	-37,8
Precipitación total (mm)	77.2	62.7	69.1	82.2	81.2	87.0	89.3		83.1			86.8	1000.3
Lluvias (mm)	27.3	20.9	29.7	67.7	81.2	87.0	89.3		83.1	89.1	76.7	38.8	784.9
Nevadas (cm)	(49.5)	41.2	36.2	12.9	0.02	0.0	0.0	0.0	0.0	1.8	19.0	48.9	209.5
Dias de precipitaciones (≥ 0.2 mm)	16.7	13.7	13.8	12.9	13.6	13.3	12.3	11.6	11.1	13.3	14.8	16.3	163.3



Typical Loads







Internal Forces

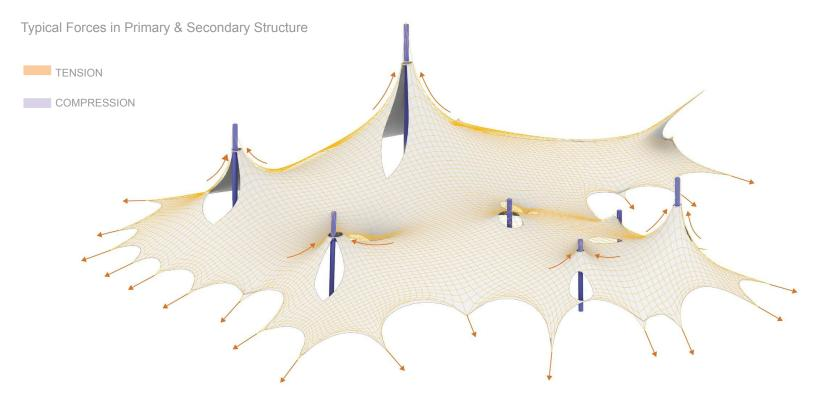
Typical Forces in Primary & Secondary Structure

TENSION

COMPRESSION


HIMM \ummun

Internal Forces



Reality

Physical Modeling for Form Finding



Reality

Physical Modeling for Form Finding

0:39 - 1:40



Construction







Installation of Masts



Assembly of Cable Net



Assembly of Wood Lattice



Assembly of Membrane



Assembly of Interior Structure