## THIN FRAGILE THINGS



A collection of material & representational explorations that, as it would turn out, break easily.





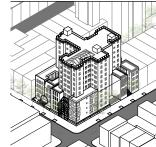






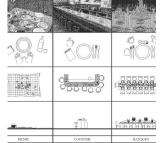












DOMESTIC SPACE
NARRATIVE
ADAPTIVE REUSE
COLLAGE
REPRESENTAION
IMAGE
IMMERSIVE
MATERIALS

DOMESTIC SPACE

NARRATIVE

ADAPTIVE REUSE

COLLAGE

REPRESENTAION

**IMAGE** 

**IMMERSIVE** 

## PLANET J



A book about making, documenting & representing the landscapes that make up Planet Jordan.

DOMESTIC SPACE

NARRATIVE


ADAPTIVE REUSE

COLLAGE

REPRESENTAION

**IMAGE** 

**IMMERSIVE** 





This book is about figuring out what I am interested in, what I make, and how I make it outside of an academic environment or external direction. As it turns out, I make thin, fragile things that break easily and have no though of supporting structure. Simply Stated I make surfaces and textures, that transform into environments and spaces when documented through images.



INSTRUCTOR: Ada Tolla & Giuseppe Lignano COURSE: Advanced VI Studio - Makergraph SEMESTER: Spring 2022



Тне Воок

The book is split into four chapters, one for each material: plastic, wood, metal and fabric. Each chapter is organized to mirror my process of making; they start with a memory - some recent, some distant, some recurring and some still forming - followed by images that begin as fragments, textures, cropped, blurry, hazy - only an impression, but fully immersive. As the book continues the images become more focused, framed and cropped, directing the reader's view to a certain perspective. Eventually the source of the image is revealed as an object. This is followed by documentation of how the material was make and then different representations of the material to suggest new associations and relationships.

The end of each chapter consists of a minichapter that transitions to the next material. It is meant to highlight the intersection of the materials in their final physical form of the column and in the book, while also suggesting a continuous landscape. Similarly the book is meant to be a continuous experience with no beginning or end - no directed narrative between materials and environments. And so it ends, just as it began, with no title or table of contents, only the intersection with the next material, which is also the first material - a loop that can be opened and experienced from any starting point.









































Making

The making usually starts with a memory, sometimes clear, sometimes hazy and fleeting more of a feeling, and an impulse - never a full thought or plan. I start with whatever scraps/leftovers/ offcuts/ waste is around and try to use them in an unconventional way - all with the half thought/ memory in my mind. I tried planning out what to make once... it was paralyzing. Its exhausting planning things out, following directions, instructions, recipes - they never

really end up the way I want them to anyway (at least not with my motto of measure none cut a lot) and most of my time is spent trying to fix the parts that went wrong. It was much more productive to take half a thought and just run with it - taking scrap material and then doing the opposite of what you're supposed to do with it - and hoping along the way I'd figure out what I was making and how to do it.

DOCUMENTING


It is in the documenting of what I make - the thin planes/sheets/screens/surfaces - that I start to understand what I am making. Through immersive photographs they start to become environments or landscapes and create the illusion of space and depth. In the images, it becomes about layering and filtration and mediation; collaging of texture and surface and light; changing of scale, focus and perspective.

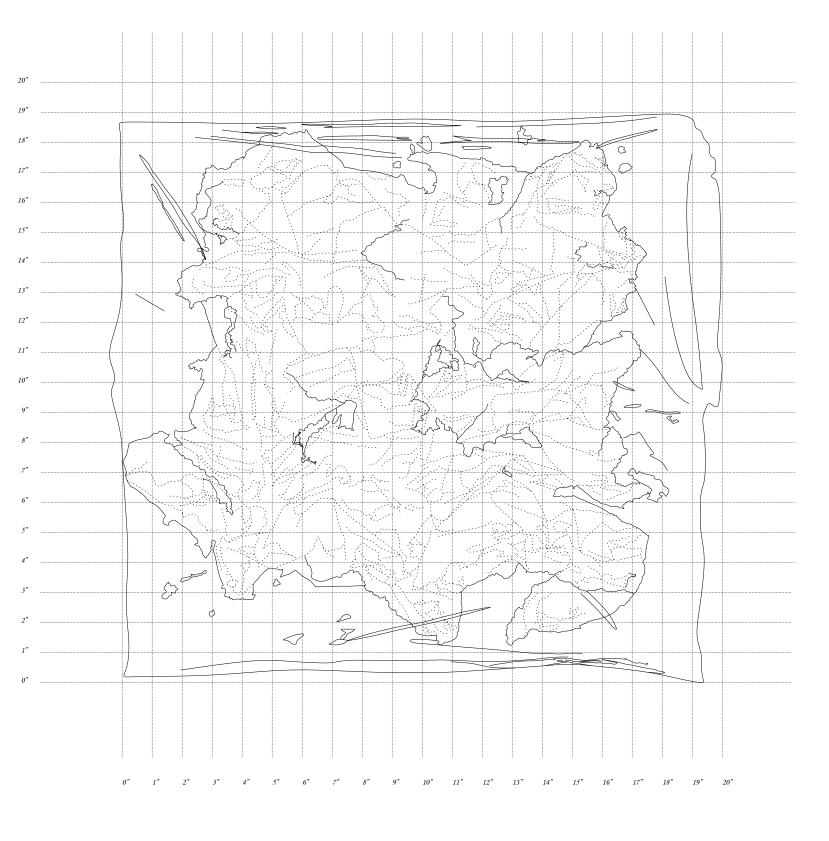
REPRESENTING

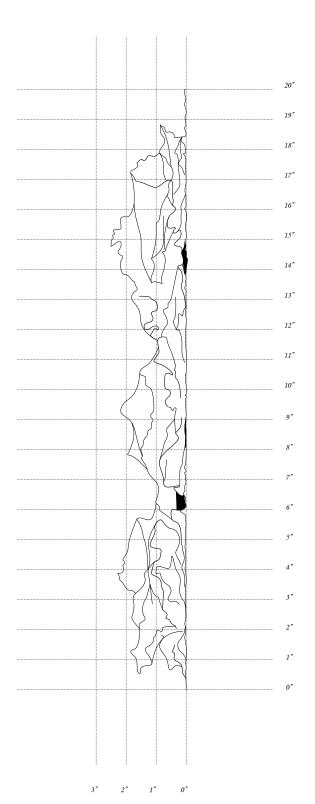
My favorite part was always showing the documentation to my friends. They had the best answers when I told them "this is what I did, but I have no clue what it is":

"that reminds me of the Pink Floyd album cover"... "it looks like spinning chickens"... "that is definitely your hair... or jellyfish"... "this looks like home"

In the representing, it became about memories and associations - how different images of one thing could make it look like a million different things, and also how the same image could elicit new reaction or recall a different memory when shown in a new context. As each material was documented, represented, analyzed, associated - it pulled on old memories and created new ones.








The plastic sheet was made by dipping strips of plastic bags in turquoise resin and dropping them on a sheet of plastic wrap to dry.


PLASTIC

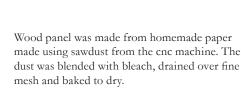
Analytical Drawings

The result was an 18" x 18" x 3" thin brittle sheet, frozen in the state of looking wet.

Advanced VI Studio | Spring 2022








Wood

Analytical Drawings

The result was an 18" x 18" x .25" frame layered with delicate, easily ripped, deteriorating sheets of homemade paper.





The metal curtain was made by unrolling coppercoated steel wool sponges and tying them together at varying points and varying degrees of density.


METAL


Analytical Drawing

The result was an 18" x 18" x 4" squishy, rollable sheet of metal mesh tubes that bend and crease when touched and played with.

Advanced VI Studio | Spring 2022







The fabric sheet was made by dropping all the scrap fabric in my house on the floor and tacking them together with thin gauge metal wire.

Fabric

Analytical Drawings

The result was an 18" x 20" x 5" floop ball of fabric that falls in a new way, revealing a new view everytime it is moved (this one doesn't break so easily).

## PRISM SHELF



1:1 scale fabrication and detail design of prismatic shelf structure.

DOMESTIC SPACE

NARRATIVE

ADAPTIVE REUSE

COLLAGE

REPRESENTAION

**IMAGE** 

**IMMERSIVE** 











PRISM SHELF

This shelf structure was designed drawing inspiration from the interaction of light through stained and frosted glass. The intent was to explore as many new materials and fabrication techniques as possible.

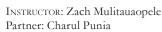
Side 1: 1' x 5' x .5" epoxy resin cast, with inlaid wood panels.

#### Side 1:

1' x 5' x .75' PCV piping spray painted with copper.

#### Side:

1' x 5' x .25" Aluminum Composite Panel sandwiching 4 colors of colored acrylic panels



Course: 1:1 Fabrication & Detailing Semester: Fall 2021

## DELAMINATING PS 64



Exploring the role of the image of a building in the adaptive reuse of the historic landmarked NYC

Public School 64.

DOMESTIC SPACE

NARRATIVE

ADAPTIVE REUSE

COLLAGE

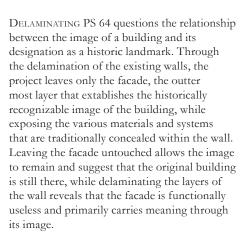
REPRESENTAION

**IMAGE** 

**IMMERSIVE** 


CORE II STUDIO | SPRING 2020

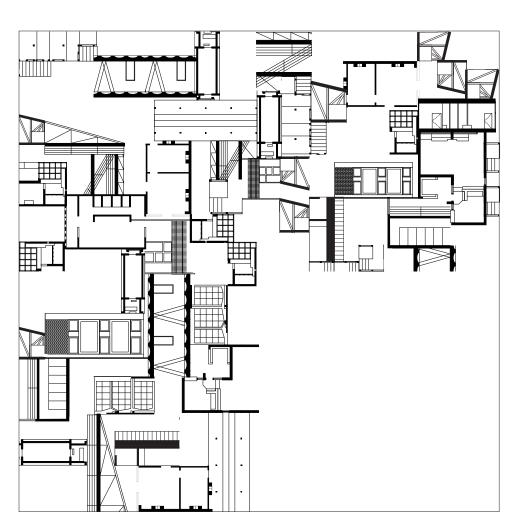




INSTRUCTOR: Emmett Zeifman Course: Core II Studio SEMESTER: Spring 2020

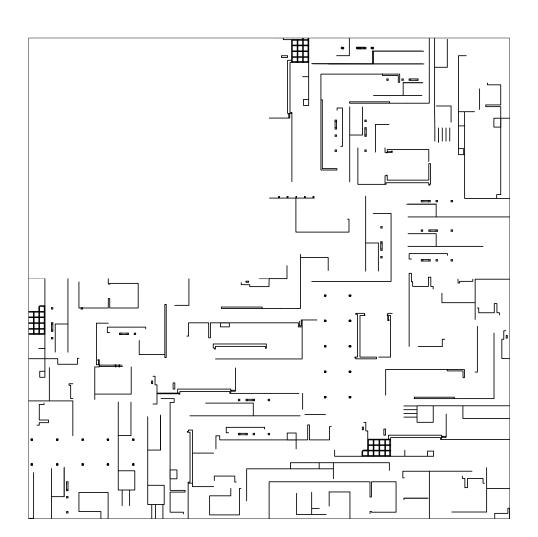







Exercise in stimulating new methods of conceptualizing, creating & representing new configurations & relationships between spaces.

SECTION/ PLAN COLLAGE



Collages made of found plans & sections combined and/ or abstracted to suggest new spatial arrangements.

SECTION/ PLAN COLLAGE










Massing Models

Models made using found objects and materials exploring spatial and tectonic strategies.




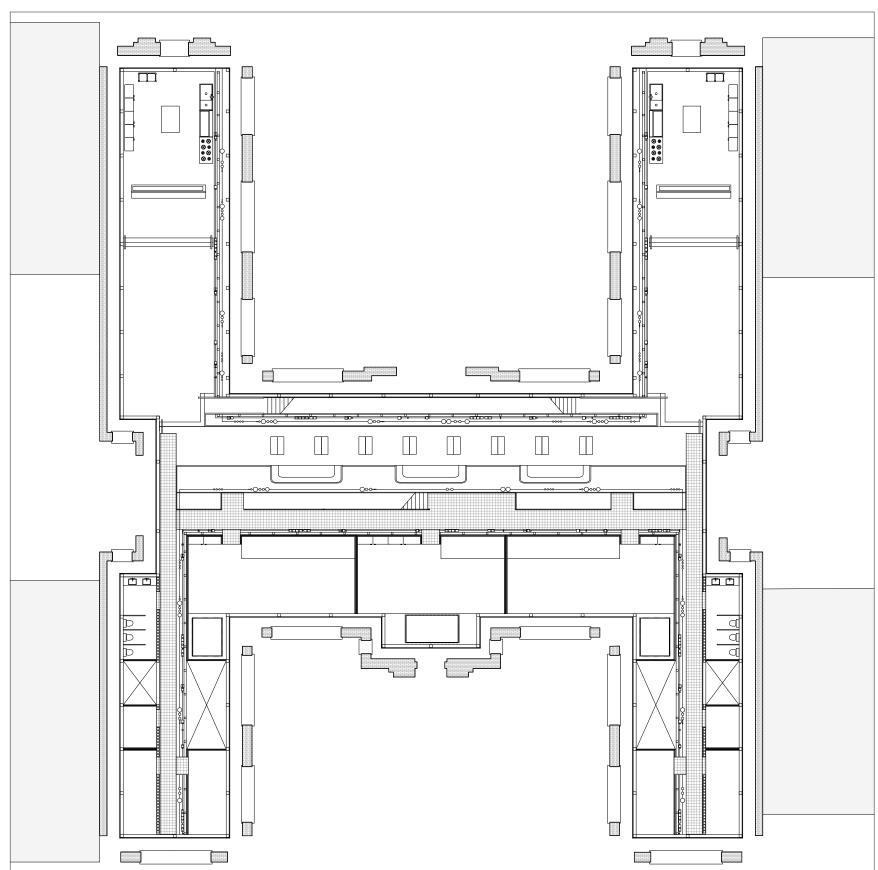


SIDE ELEVATION (above)
FRONT ELEVATION (center)
LAYER DETAIL (left)

Material & Concept Model

Process model exemplifying building materials & delamination strategy exposing wall layers and systems.







Collage of found plans & sections within existing H-Block plan of PS 64

CORE II STUDIO | SPRING 2020

Typical Upper Floor Plan

Lower Wings: classroom space, restroom facilities & interior light wells

Central Bar: library with atrium balconies, vertical circulation, larger classrooms

Upper Wings: Kitchens & cafeteria dining space

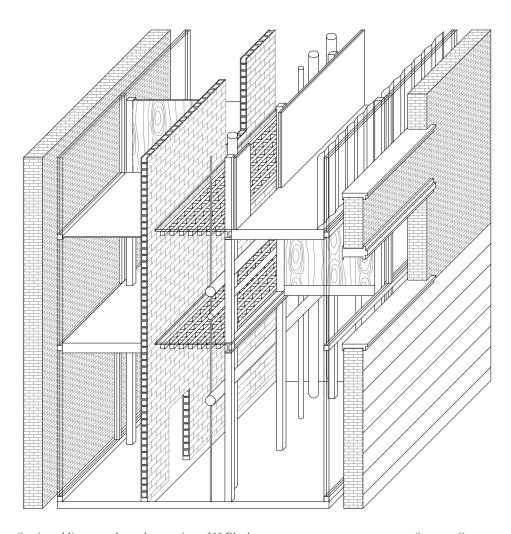




Section cut through south wings & center bar of H-Block building along central circulation corridor.



CORE II STUDIO | SPRING 2020




Section oblique cut through one wing of H-Block showing how the typical exterior walls have been delaminated to create occupiable spaces between the various layers of materials & systems.

SECTION OBLIQUE




Material Concept Collage using photographs of found materials.

MATERIAL COLLAGE



# THE SPACE BETWEEN SURFACE & IMAGE



Exploring the relationship between surface and image using 3D scanning technology.

DOMESTIC SPACE

NARRATIVE

ADAPTIVE REUSE

COLLAGE

REPRESENTAION

**IMAGE** 

IMMERSIVE


This project investigates the movement of an object from the physical world to the digital one by means of 3D scanning and the reduction from mass to surface and image created in this process. What was once a physical mass now becomes merely another screen within the digital screen upon which images are projected in order to become recognizable. Manipulation of the image thus calls attention to this illusory relationship between object and image within the virtual environment.

ORIGINAL IMAGE FILE:
BEFORE TEXTURE MAP (top)
TEXTURE MAPPED TO SCAN (bottom)





Instructor: Bika Rebek Course: Tools For Show: Replicas Semester: Spring 2021







ALTERED IMAGE FILE:
BEFORE TEXTURE MAP (top)
TEXTURE MAPPED TO SCAN (bottom)

Scanned Street with no Image Map (left)

## RURAL HAVENS









Creating spaces of sanctuary & cultural production within the rural landscape of the Hudson Valley.

DOMESTIC SPACE

NARRATIVE

ADAPTIVE REUSE

COLLAGE

REPRESENTAION

IMAGE

**IMMERSIVE** 





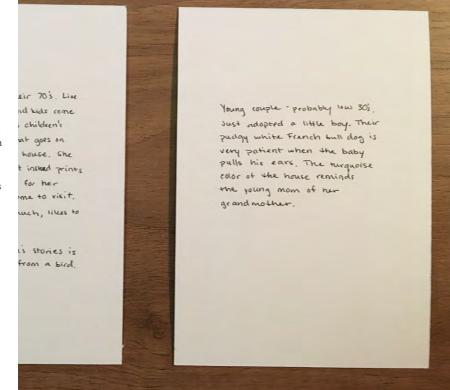
Ancestral Storytelling & Places as Archives


Ancestry is a continual process of storytelling tied not just to blood lineage, but also to physical places and the collection of experiences that occurred there. These places, both the land and built environments, are archives of their stories. But how are these stories communicated? Through observing the details of places, both foreign and familiar, one can begin to image in the lives and events that have taken place there. Taking photos of places from my past and new places I discover, I began a practice of imagining and/ or reimagining their stories as a generative exercise to begin imagining new stories and new futures.

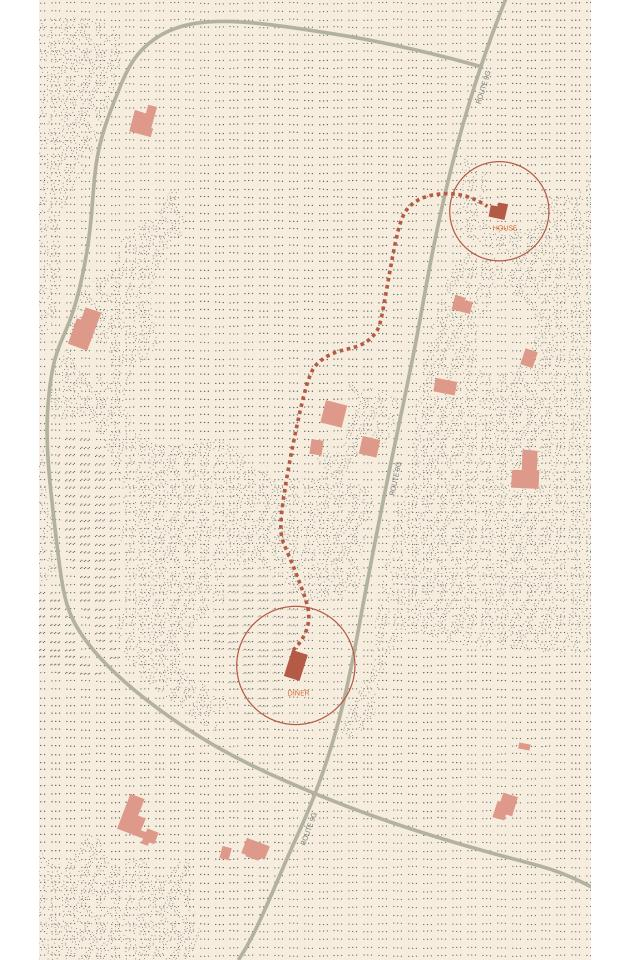
#### SPACES OF STORYTELLING

RURAL HAVENS considers the concept of refuge and the historical movement of people through the rural landscape as they relate to spaces of cultural production. Places like juke joints, community rooms co-opted by enslaved blacks on plantations, or the 'Borscht Belt' of Jewish resorts in the Catskills, a played crucial role in the production of present day American music, dance, comedy and entertainment culture. These spaces encourged relaxation and participation in shared cultural expression that was oppressed by white society, creating a network of spaces or storytelling and cultural production in the rural landscape.

INSTRUCTOR: Jerome Haferd Course: Advanced IV Studio SEMESTER: Spring 2021














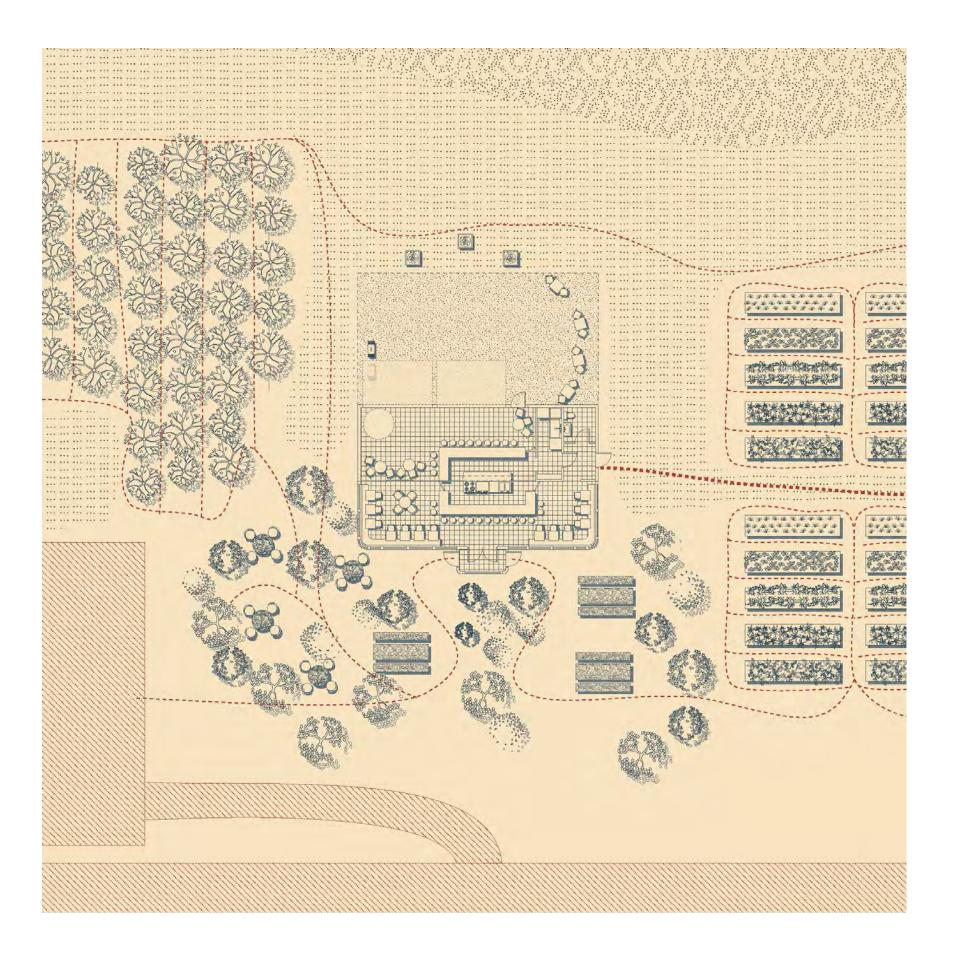
The project consists of a renovation of two abandoned structures, a diner and a house, located along Route 9G in Germantown, NY and a proposed footpath between them that becomes another connection in the network of cultural sanctuaries.

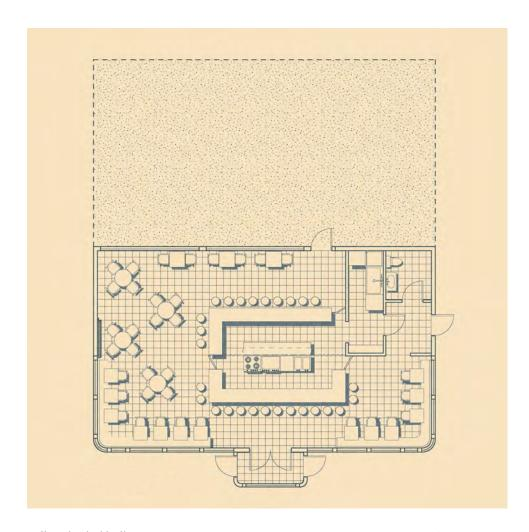
PATH SECTION (above)
PATH SITE PLAN (left)

#### Daytime to Evening

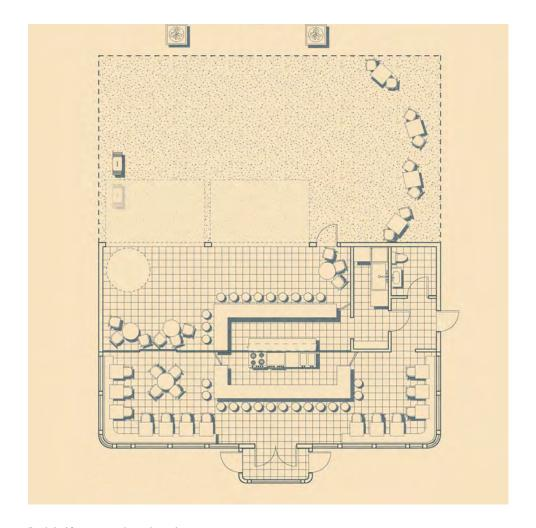


The day begins as travelers arrive at the diner on their way through the hudson valley. As daylight fades, the diner transitions into a juke joint that opens onto a back patio for evening dancing and bonfires.

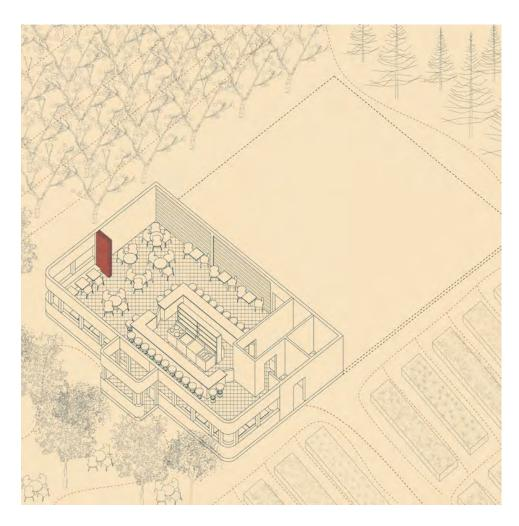






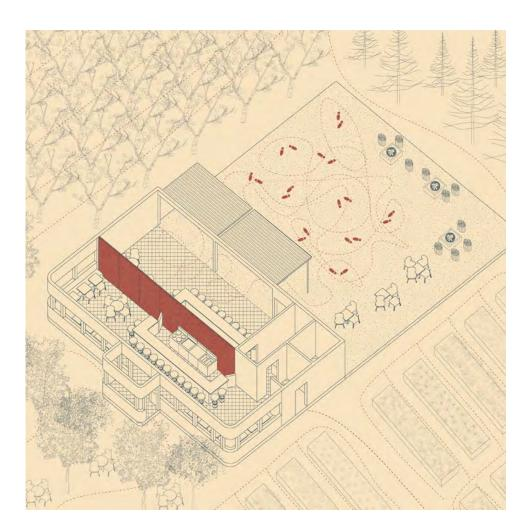


Advanced IV Studio | Spring 2021



Front patio & familiar interior diner.

DINER AXON: DAYTIME



Front half of diner is closed off by folding partition while rear garage doors open to back patio.

DINER AXON EVENING



Traditional renovated diner counter with gardens visible outside.

DINER MOOD MODEL:
DAYTIME



Juke joint style back of diner with garage doors open to back patio & photo wall of local & traveling community.


DINER MOOD MODEL: EVENING

### EVENING TO NIGHT




After dancing and bonfires have died down, the evening fades to night along the well lit footpath that leads from the diner through a lightly wooded area, into an open field on the way to the guest house.





Living room & kitchen are oriented around a half-circle fireplace located at the center of the house. The host's bedroom is located on this floor.

House Plan: 1st Floor



The sleeping loft is oreinted around a central opening in the floor plate through which the fireplace is visible.

HOUSE PLAN: 2ND FLOOR LOFT




Front entrance to guest house showing front patio & glass roof structure in NW corner to allow star gazing from second floor loft.

House Axon



Central circular fireplace located on the ground level, overlooked by second storey loft.

HOUSE SECTION AXON



Sleeping loft with exposed roof & overlooking first floor fireplace.

HOUSE MOOD MODEL: LATE NIGHT



First floor living room & kitchen oriented around semi-circular fireplace with view of loft overlook.

House Mood Model:

Morning

Late Night to Early Morning



The footpath from the diner meanders out of the field, across the street an dup a small hill to the guest house where late night gathering and storytelling commences around the fireplace before travelers make their way up to the sleeping loft on the second floor.

## SPARE RIB



Model sets design, built and filmed to create a narrative short film.

DOMESTIC SPACE

NARRATIVE

ADAPTIVE REUSE

COLLAGE

REPRESENTAION

**IMAGE** 

**IMMERSIVE** 





BODEGA OPERATING ROOM SET MODEL (above)
FILM STILL FROM OPERATION SCENE (left)

SPARE RIB takes place in a gritty, dystopian world where you have to keep moving to stay alive. Cycling between 1-hour bursts of sleep and working their bodies to the max, the inhabitants' nomadic lives end up being a never loop between running, sleeping pods, and routine organ transplants. But what happens when you stop to smell the roses?

Instructor: Josh Jordan Partner(s): Kylie Walker & Jules Kleitman Course: Model Fictions Semester: Spring 2022






DETAIL SHOT OF DELI ORGAN



SHOOTING SET UP FOR MEAT MARKET



Model organs for sale

## DANTEUM x DAVID LYNCH



The Danteum by Giuseppe Terragni reimagined as a David Lynch movie.

DOMESTIC SPACE

NARRATIVE

ADAPTIVE REUSE

COLLAGE

REPRESENTAION

**IMAGE** 

**IMMERSIVE** 




View Hole 1: Paradise

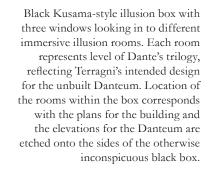


Instructor: Josh Uhl

Semester: Fall 2019

Course: ADR I



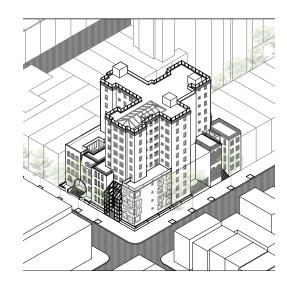




View Hole 3: Inferno

VIEW HOLE 2: PURGATORY

# COLLAGE BLOCK



Reintegrating NYCHA campuses into the existing urban fabric of NYC.

## DOMESTIC SPACE

NARRATIVE


ADAPTIVE REUSE

COLLAGE

REPRESENTAION

**IMAGE** 

**IMMERSIVE** 



COLLAGE BLOCK considers the social stigmas that have developed around NYCHA housing projects in New York City. The project aims to achieve social equity among residents, NYCHA or otherwise, of the Gowanus neighborhood through the reintegration of NYCHA's Gowanus Houses campus into the surrounding neighborhood. Through the reconstruction of the urban fabric and the integration of historical and contemporary local architectural typologies, the project provides a variety of housing options that facilitate a community with diverse cultural and economic backgrounds, and allows for the spatial integration of these residents.

Instructor: Stephen Burks Course: Advanced V Studio Semester: Fall 2021 The modernist notion of "towers in the park," was a formal strategy intended for office spaces, but adopted by public housing projects in an effort to maximize light and air. However, the poorly planned and ineffective government funding structures established to maintain these projects have failed and are now unable to deliver basic maintenance allowing the buildings to fall into disrepair. The result is a deteriorating urban island mega-block with an abundance of fences, making the green space inaccessible and further isolating the high-rise apartment buildings. The island effect is not only physical, but also has statistical economic, racial and safety disparities.

COLLAGE BLOCK proposes three main scales of integration:

Urban Scale: reinstate the existing road grid structure of the surrounding blocks, breaking up the mega-block campus.

Block Scale: infill the new blocks according to the surrounding residential building code using a lot-by-lot approach.

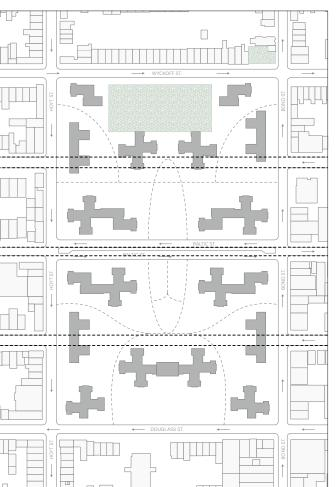
Building Scale: integrate NYCHA units into the new infill and make exsisting NYCHA units available at market rate, mixing economic income levels (without eliminating NYCHA units) and spreading building maintenace funds from market rate units to ammenities shared with NYCHA residents.



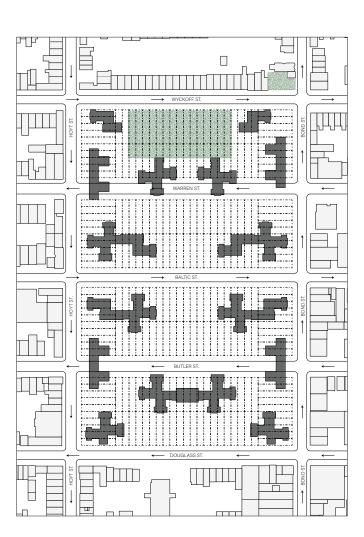
Elevations from surrounding residential blocks collaged on existing NYCHA elevation.

CONCEPT COLLAGE

Urban Strategy







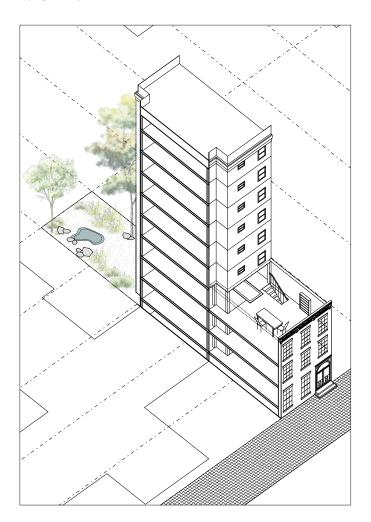
Divide each block into typical lot size (20' x 100')

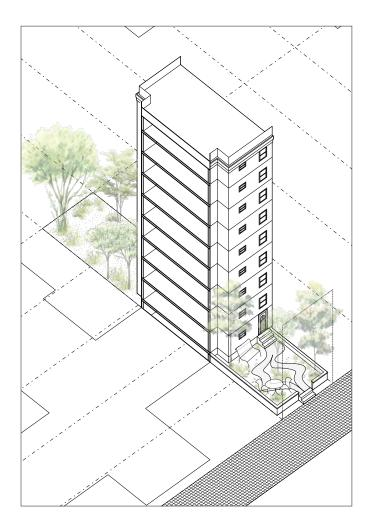


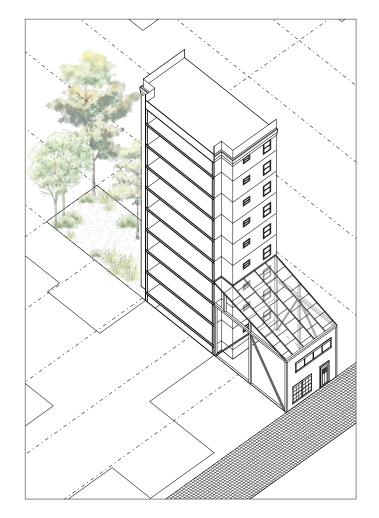
Advanced V Studio | Fall 2021

Buildable area & back of lot setback according to building code.

### Lot Strategy







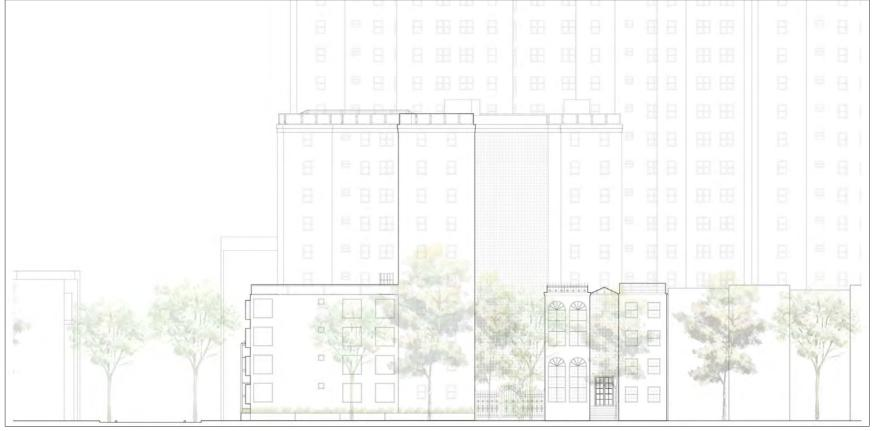
Advanced V Studio | Fall 2021


Option 2 Option 2





BLOCK OF INTEREST (above)
HOYT ST. ELEVATION (top left)
DOUGLASS ST. ELEVATION (bottom left)

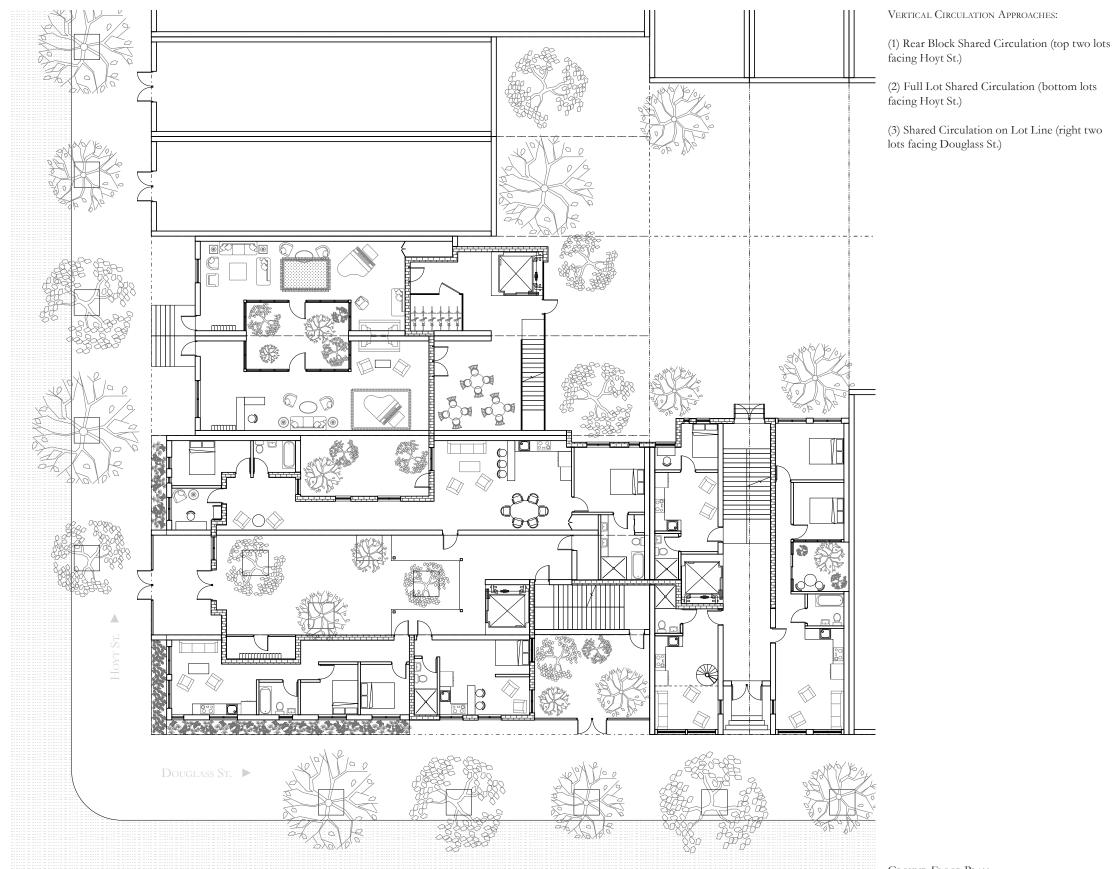




Render: Hoyt St. Elevation

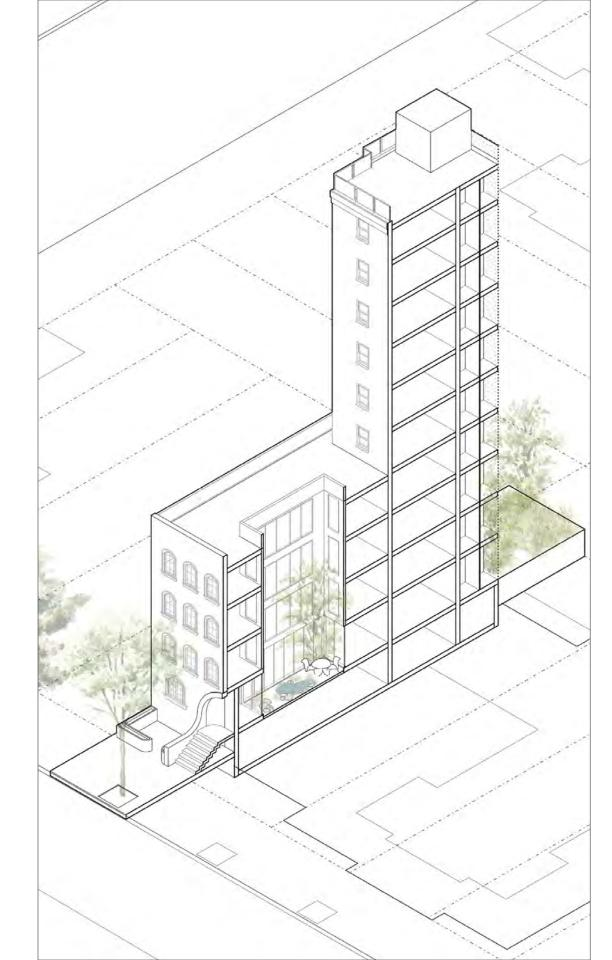


RENDER: DOUGLASS ST. ELEVATION




Lot-by-lot infill approach for the building in the SW corner of the NYCHA Campus, on the corner of Hoyt St. and Douglass St. Proposes shared ciculation between adjacent lots to optimize unit space and access to light and air.

GROUND FLOOR PLAN




### Possible Lot Infill






Example of two lot approach with shared interal courtyard and rear lot vertical circulation.

N-S SECTION CUT (top) GROUND FLOOR PLAN (bottom) LOT SECTION AXON (left)



Render: Interior Circulation Garden Atrium



Render: Exterior Circulation Rear Garden

## INSIDE OUT



A proposal for a connected inner-block housing typology in New York City.

DOMESTIC SPACE

NARRATIVE

ADAPTIVE REUSE

COLLAGE

REPRESENTAION

**IMAGE** 

IMMERSIVE



EXISTING FULL BLOCK AXON (above) PROPOSED INNER-BLOCK AXON (left)

Instructor: Jose Araguez Course: Core I Studio Semester: Fall 2019

and the private.

Inside Out addresses the issue of diminishing ground space available for building in New

bounded by W. 106th & W. 107th Streets and Broadway & Amsterdam Avenues as a site for intervention, it proposes a new housing typology consisting of singular housing units that span over the inner-block void. The ground level of the inner-block, currently fenced off and inaccessible to both the public and residents of the block, is transformed into a pedestrian promenade. The once private

public space over the inner street while the the public street is turned inwards to the block creating a semi-private pedestrian street, thus questioning the boundary between the public



The existing ground level of the inner-block consists of a series of concrete platforms at varying heights on the northern half and a lower, flat slab on the south. The project proposes extending the north side platforms across the entire inner-block void, creating a series of stage-like platforms for gathering and creating a lyrical rhythm of movement through the site, reminiscent of the theatrical history of Broadway Ave.

ARCHITECTURAL DESIGN

LONGITUDNAL SECTION




Cross section of through-block housing unit connecting existing apartment buildings.

Cross Section



View of inner block pedestrian street with through-block housing units overhead.

PERSPECTIVE VIEW





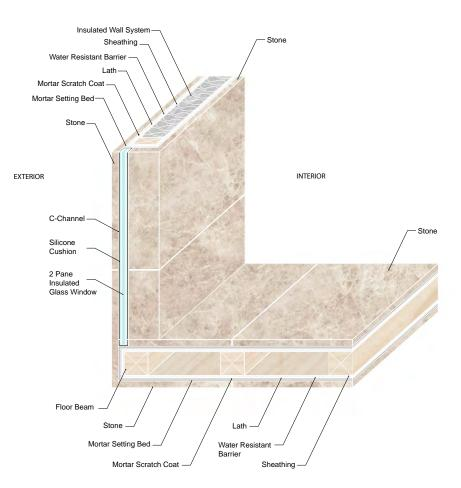
Through-block unit connecting two existing units in separate buildings on opposite sides of the block.

Unit Axon (above) Unit Plan (left)



1:1 model of stone & window connection on bridged portion of though-housing units.

1:1 Detail Model

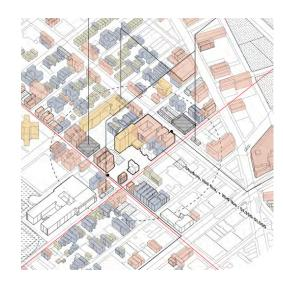


Detail drawing of corner condition of bridge portion of through-block housing units.

Detail Drawing

Core I Studio | Fall 2019

# RE-CENTERING THE KITCHEN



A proposal for a multi-family residential building that focuses on the revaluation of domestic labor through communal living opportunities.

## DOMESTIC SPACE

NARRATIVE

ADAPTIVE REUSE

COLLAGE

REPRESENTAION

IMAGE

**IMMERSIVE** 

Health Conditions from Eating Habitss" Diabetes: 20% High Blood Pressure: 36%

More than 1 in 3 consume 1+ sugary drinks per day

Receiving SNAP: 56%

Food Insecurity: 23% Children Under 18: 30%

Yearly (family of four; 2-3 and 4-5 years) Thrifty Plan: \$590.30 x 12 = \$7,083.60 Low-cost Plan: \$753.80 x 12 = \$9,045.60 Moderate-cost Plan: \$930.80 x 12 = \$11,169.60 Liberal Plan: \$1150.10 x 12 = \$13,801.20

Yearly (family of four; 6-8 and 9-11 years): Thrifty Plan: \$677.40 x 12 = \$8,128.80 Low-cost Plan: \$891.10 x 12 = \$10,693.20 Moderate-cost Plan: \$1111.50 x 12 = \$13,338 Liberal Plan: \$1346.10 x 12 = \$16,153.20

One + Two Family Homes

Mixed Residential + Commercial

Multifamily Walkup

Multifamily with Elevators

Grocery Stores

Bodegas/Delis/Corner Stores

The undervaluation of domestic labor is entrenched in the global economy. The traditional assumption that domestic labor should be done free off charge has created economic disparities across geners and socioeconomic groups. The Organization for Economic Co-operation and Development, women in the U.S. perform an average of 4 hours of unpaid work per day compared to men's 2.5 hours. Care work, spanning from cooking and cleaning to caring for children and the elderly, is essential for the general welfare of communities at every scale. This project aims to reclaim and revalue unpaid labor in the domestic space through the production of

RECENTERING THE KITCHEN focuses on the revaluation of domestic labor through the recentering of the kitchen. The project challenges previous ideas that instances of

domestic labor should be concealed behind

white walls which have allowed it to become isolating and burdensome. Instead this project creates opportunites for domestic labor to become both visible and communal.

INSTRUCTOR: Mario Gooden PARTNER: Kylie Walker Course: Core III Housing Studio Semester: Fall 2020

community.

Median Household Income (2014-2018): \$38,085

Poverty: 41%

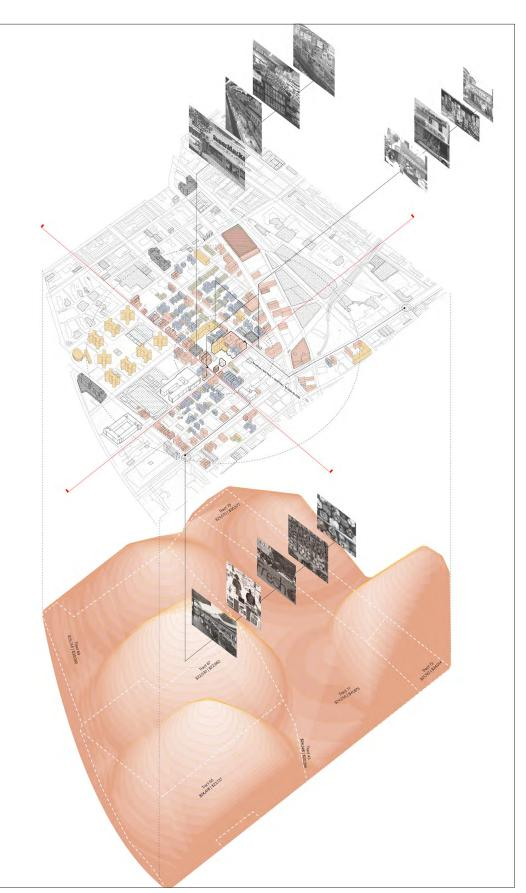
Unemployment Rate: 16%

Average Household Size: 4

Median Rent: \$501-\$1,500

High Rent Burden: 25%-50% of Households

Households Lacking Complete Kitchens: 1.8%




The site analysis investigates the relationships between the unseen factors of the housing market that contribute to the cost of living, such as income and food cost, and quickly shows how the very baseline living expenses can become unaffordable.

CORE III STUDIO | FALL 2020

Core III Studio | Fall 2020

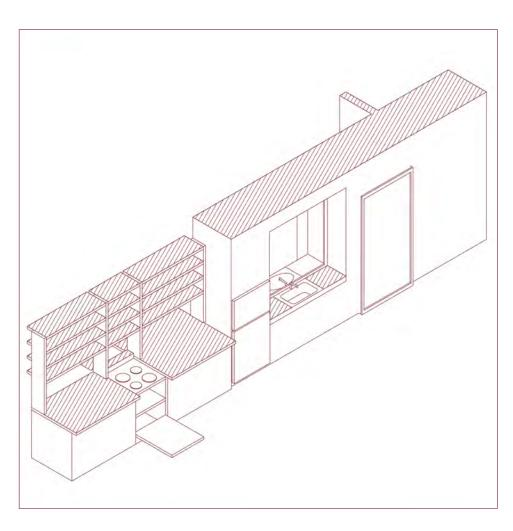
STILLS FROM DOMESTIC SPACE VIDEOS (top)



1 minute videos depicting daily life in domestic spaces followed by spatial analysis drawings derived from the videos.

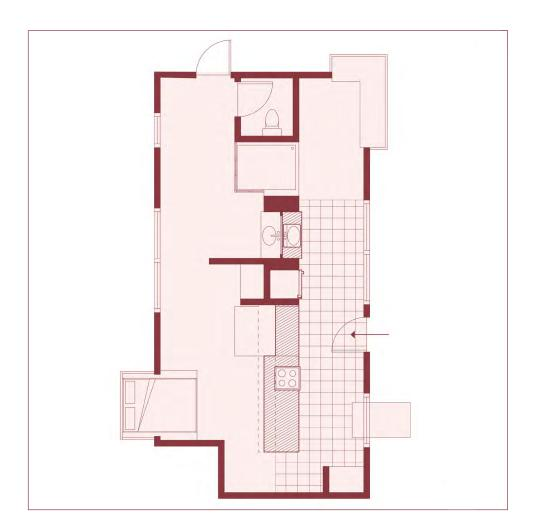
Architectural Design

Analysis Drawings of Domestic Space Videos (bottom)



At the unit level, the spatial strategy relies upon the kitchen as the central core of the space that drives the design & organization of other living areas as they expand out from the kitchen.

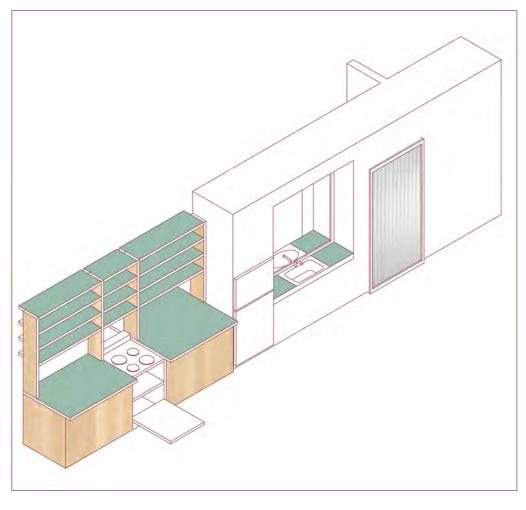
Unit Core Type 1: Bar




The Bar Core is a linear spine that contains the energy exhaustive functions, both human labor & building utility, of the domestic space. Spaces of leisure & entertainment grow off of this centralized core of domestic labor.

Unit Plan: 1 Bed, 1 Bath Bar

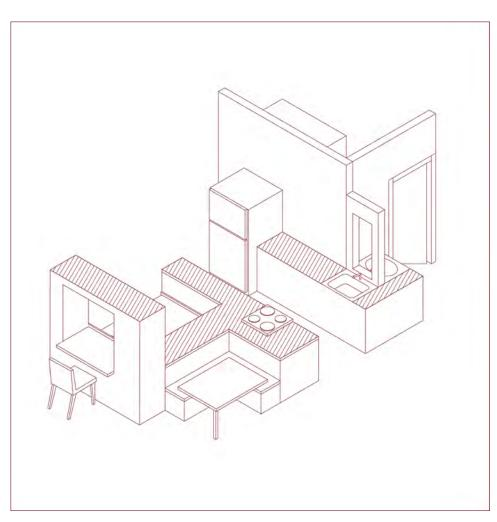
# MATERIALS & VISIBILITY BAR CONFIGURATION





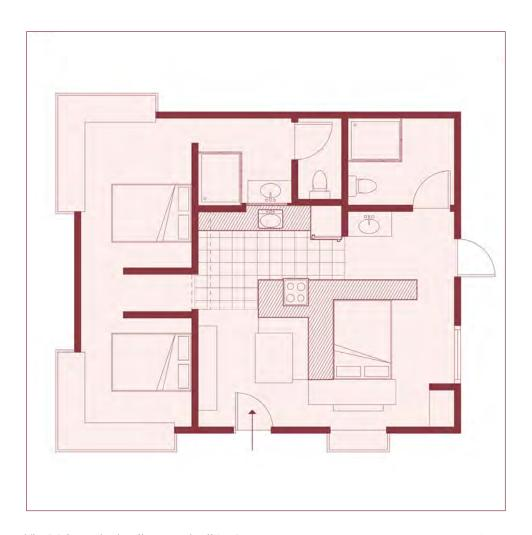
CORE AXON PERSPECTIVE COLLAGE

Collage emphasizing varying levels of privacy & visability achieved through built-ins & material



The 'Z' Core splits the labor spine into two pieces with space for human labor & movement between allowing the space of domestic labor to become more centralized and visible within the unit.

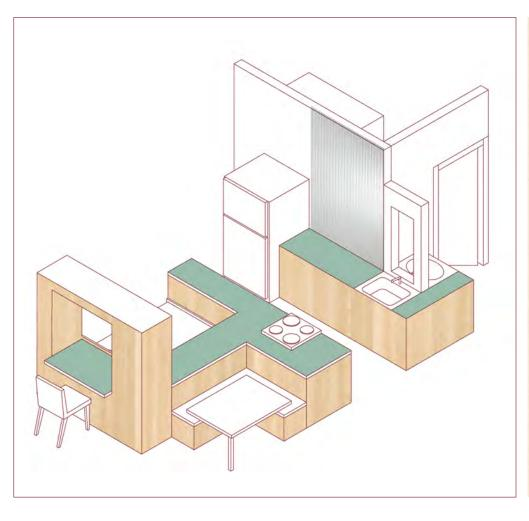
UNIT CORE TYPE 2: 'Z'



The 'Z' Core spine is split to contain all 'wet' energy functions (plumbing systems) on one side while 'dry' energy areas (counters, stoves, etc.) are located opposite. This allows the 'dry' surfaces of domestic labor to blend into spaces of paid labor (desks) and leisure (beds/ couches).

Unit Plan: 3 Bed, 2 Bath 'Z'

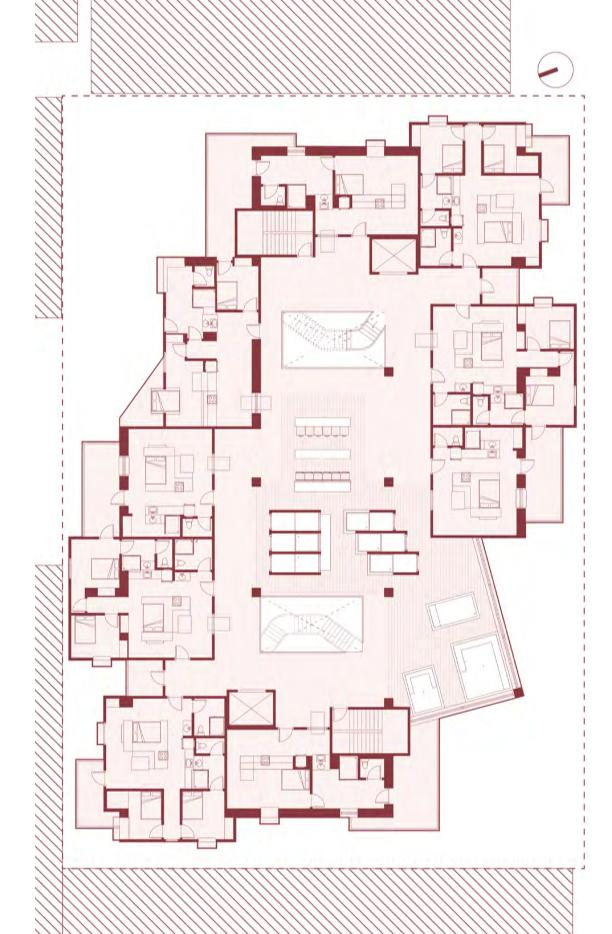
### MATERIALS & VISIBILITY 'Z' Configuration






CORE AXON PERSPECTIVE COLLAGE

Collage emphasizing varying levels of privacy & visability achieved through built-ins & material



SHARED DOMESTIC SPACE: Laundry + Bathing





On each floor units are configured around communal spaces that consist of expanded domestic activities, including laundry, child care and bathing. The programmatic strategy orients the domestic units around shared spaces of domestic labor to encourage personal interactions and a sense of shared labor practices within the community.

Renders (above) Upper Level Plan (left)




SHARED DOMESTIC SPACE: CHILD CARE + OFFICE





The central spaces of shared domestic labor found on each floor also incorporate spaces of paid labor (offices) & leisure (play space). This gives equal importance to the unpaid domestic labor and challenges environments that have previously hidden & concealed domestic labor, thus allowing it to become isolating & burdensome and viewed as of lesser value than paid work.


Renders (above) Upper Level Plan (left)



EXTERIOR FACADE

Natural or hand-fabricated materials where chosen for both the interior & exterior of the building rather than industrial or machine fabricated materials to emphasize the focus on the human labor that goes into creating a domestic environment. The exterior brick is purposefully laid in a way that draws attention to both the roughness & tactile material quality of the brick, and shows a trace of the human hand that laid it.

# THE CONVERSATION COOKBOOK



Analyzing the ways in which we gather around food and how those formal configurations influence our conversations and social interactions.

DOMESTIC SPACE

NARRATIVE

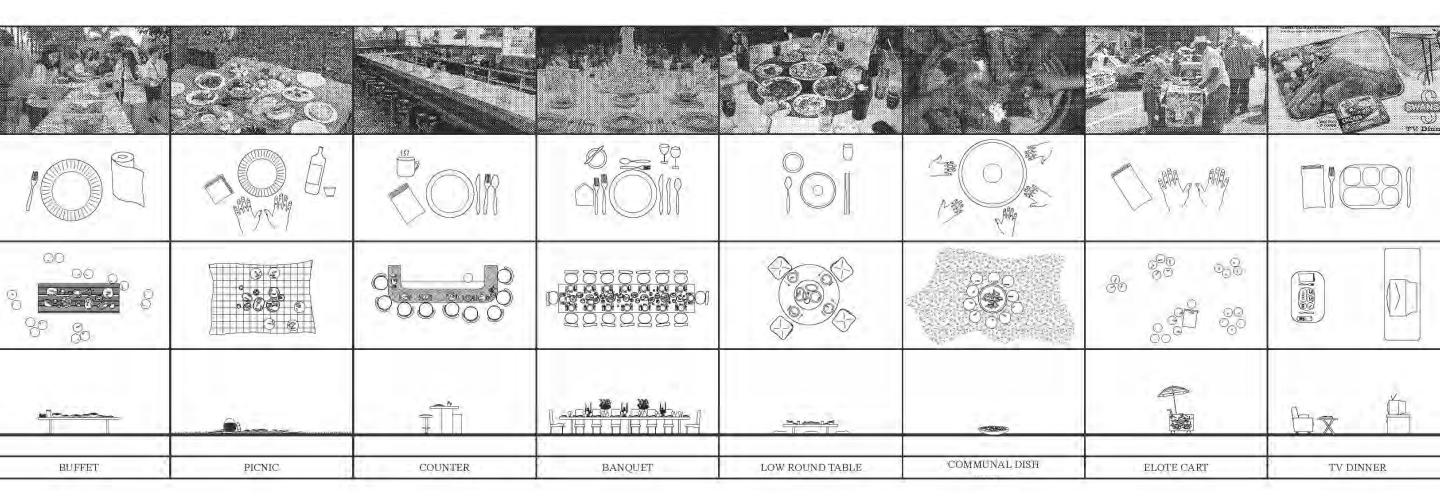
ADAPTIVE REUSE

COLLAGE

REPRESENTAION

**IMAGE** 

**IMMERSIVE** 

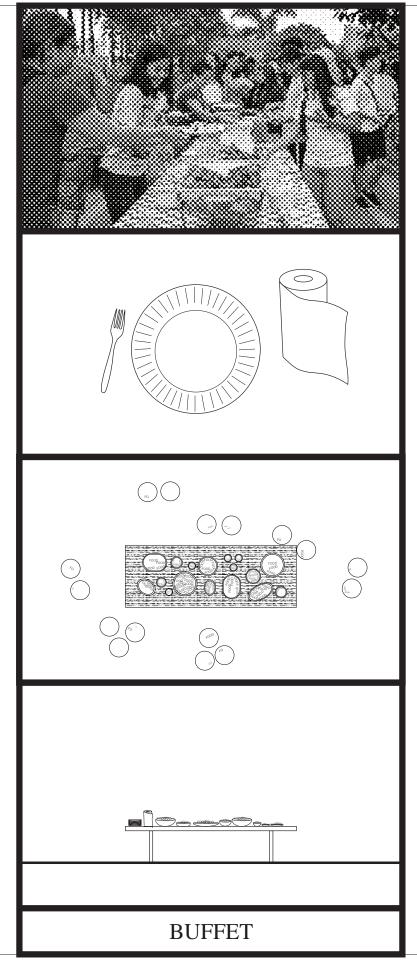


The Conversation Cookbook takes a handful of food gathering typologies and analyzes how the different spatial configurations manifest and are used in various cultures to achieve different social and conversational goals. The digital book is meant to prompt the user to reflect on their own experiences in different gathering scenerios and located what power dynamic is at play (if any) in each setting.

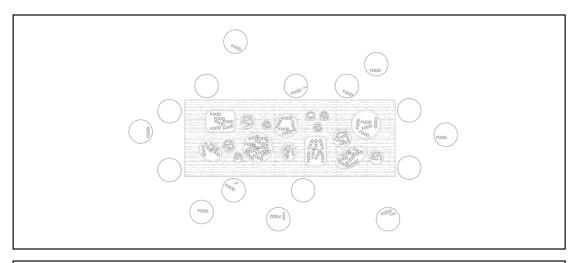
COMPARISON CHART: CONVERSATION SETTINGS


INSTRUCTOR: Lexi Tsien & Jelisa Blumberg

Course: Power Tools Semester: Spring 2021



#### Example Gathering: Buffet





Each setting was analyzed in plan, elevation, place setting and image search. They drawings were accompanied by animated gif diagrams showing the movement of people over the course of the meal.

Gif Stills (above) Analysis Drawings (left)